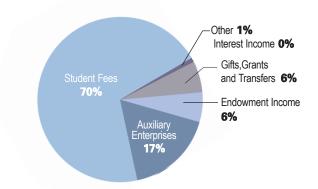
VIRGINIA WESLEYAN COLLEGE

Operating Statement of Revenue and Expenditures

for the 12-month period ending June 30, 2009

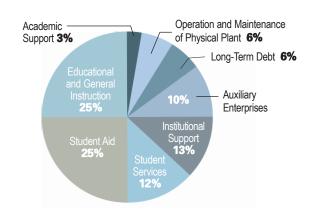
Revenues		and	Transfers	
_		_		

Total Revenues and Transfers	\$ 43,055,140
Other	348,698
Interest Income	9,469
Endowment Income	2,395,163
Gifts, Grants and Transfers	2,438,276
Auxiliary Enterprises	7,178,359
Student Fees	\$ 30,685,175



Expenditures

Total Expenditures		43,002,306
Auxiliary Enterprises Long-Term Debt Operation and Maintenance of Physical Plant Academic Support		1,125,947
		2,483,245
		2,746,841
		4,093,274
Student Services		5,250,463
Institutional Support		5,632,868
Student Aid		11,110,533
Instruction		10,559,135

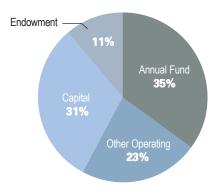


Net Excess of Revenues Over Expenditures

\$	2,834
J)	2,034

Area of Giving

¢ :	3,893,200
	427,202
	1,207,365
	883,952
\$	1,374,681



Sources of Gifts

Total	\$ 3,893,200
Church and Civic/Government Groups	107,086
UMC - Virginia Conference	246,412
Virginia Foundation for Independent Colleges	150,183
Corporations and Foundations	1,073,488
Individuals	\$ 2,316,031

